Original Article 577

Tolerability Assessment of Maximal Androgen Blockade with 50 mg Daily of Bicalutamide and Castration in Patients with Advanced Prostate Cancer

Cheng-Keng Chuang, MD, PhD; Sheng-Hsien Chu, MD; Yang-Jen Chiang, MD; Chun-Te Wu, MD; Mei-Hsiu Lin, RN; Tsuei-Yuan Wei, RN; Su-Jeng Lin, RN

Background: Androgen is the most important growth factor for the development and

growth of prostatic adenocarcinomas. For patients with advanced prostate cancer, hormonal manipulation including castration and antiandrogen therapy is a well-established mode of treatment. The choice of hormonal therapy for prostate cancer depends not only on the desired progression-free and overall survival, but also on the patient's quality of life, treatment costs, and

treatment toxicities.

Methods: This was an open, non-comparative trial to determine the tolerability of 50

mg bicalutamide (Casodex®) in combination with castration; we also investigated whether the prostate-specific antigen (PSA) rates of change at weeks 4

and 12 were indicative of an increased risk of progression.

Results: Thirty-seven patients were enrolled in the study from December 1996 to

June 1999 in Chang Gung Memorial Hospital, Taoyuan. The overall incidence rate of adverse events was 27%. The most frequent adverse event was hot flushes (5.4%). The rate of overall disease response was 85.3%. No evidence was found for any predictive relationship between serum PSA concen-

tration and risk of progression.

Conclusion: The overall results indicate that bicalutamide administered as a 50-mg daily

dosage in combination with castration is a well-tolerated therapy for the

treatment of patients with advanced prostate cancer.

(Chang Gung Med J 2002;25:577-82)

Key words: prostate cancer, prostate, antiandrogen, maximal androgen blockade.

Carcinoma of the prostate gland is now recognized as one of the principal medical problems confronting the male population of the world. In the US, prostate cancer is the second most commonly diagnosed cancer after skin cancer with an inci-

dence of 101/100,000 in Caucasian people to 137/100,000 in black Americans.⁽²⁾ Prostate cancer is also the second most common cause of death from cancer after lung cancer in the US, with an age-adjusted mortality rate of 55.5/100,000 in black

From the Division of Urology, Department of Surgery, Chang Gung Memorial Hospital, Taipei, Chang Gung University, Taoyuan. Received: Feb. 1, 2002; Accepted: Jul. 2, 2002

Address for reprints: Dr. Cheng-Keng Chuang, the Division of Urology, Department of Surgery, Chang Gung Memorial Hospital. 5, Fu-Shing Street, Kweishan, Taoyuan 333, Taiwan, R.O.C. Tel: 886-3-3281200 ext. 2103; Fax: 886-3-3285818; E-mail: chuang89@cgmh.org.tw

men.⁽²⁾ In Taiwan, the incidence of prostate cancer is 14.25/100,000, ranking sixth in reported incidence and with a mortality rate of 4.80/100,000 in the male population.⁽³⁾ Despite recent advances in the early detection of prostate cancer, 10% to 50% of clinically localized cases will progress. However, the percentage of newly diagnosed cases that present with advanced disease is unknown. In the US from 1989 through 1994, 8% to 14% were stage D2 at diagnosis, and there is a much higher percentage of metastatic prostate cancer in Taiwan.⁽³⁾

Prostate cancer is heterogeneous and is composed of hormone-sensitive and -insensitive tumor cell populations. There is also a spectrum of different degrees of hormone sensitivity. In recent years, treatment of advanced prostate cancer has largely focused on androgen-ablative therapies, by either surgical castration or by medical (LHRH-analogue) means. (4,5) However, while castration is successful in suppressing testicular androgen production, androgen produced by the adrenal cortex is unaffected. In order to achieve complete androgen blockade, additional or alternative therapies are therefore required; this has led to the use of antiandrogens. (6-8) Antiandrogens provide therapy that has great potential in terms of patient compliance and quality of life. By competing for androgen receptors, antiandrogens antagonize the action of androgens irrespective of their sources. Commercially available antiandrogens include steroidal antiandrogen (cyproterone acetate) and non-steroidal antiandrogens (flutamide, nilutamide, and bicalutamide). (9-13) The extensive database on bicalutamide (Casodex) has provided a detailed assessment of its safety and pharmacokinetics. (14) The pharmacological effects of Casodex in combination with LHRH analogues studied in approximately 400 patients included breast pain (3%), gynecomastia (5%), hot flushes (49%), asthenia (15%), diarrhea (10%), constipation (17%), nausea (11%), and vomiting (3%). Hepatic adverse events occurred with a frequency of 6%, but with clinically relevant changes in only 2% of patients.⁽⁹⁾ We conducted a clinical trial using Bicalutamide and castration in treating advanced prostate cancer patients. We assessed the tolerability of 50 mg of Casodex and investigated the rate of changes in the prostate-specific antigen (PSA) and progression of the disease.

METHODS

From December 1996 to June 1999, there were 37 patients with advanced prostate cancer who consented to enter this study. Among them, the mean age was 70.9 (range, 59-89) years. All patients received a once daily dose of 50 mg of Casodex in combination with castration. Patients choosing medical castration (26 cases) received a 3.6-mg Zoladex depot injection every 4 weeks and comprised the Casodex-Zoladex group. Patients choosing surgical castration (11 cases) underwent an orchiectomy and comprised the Casodex-orchiectomy group. Assessments were made at 4-week intervals for the first 12 weeks after beginning treatment, and at 12 weeks intervals thereafter. A 4-ml blood sample was taken before treatment and at weeks 4, 8, and 12 weeks, then at 12-week intervals for estimation of serum PSA. Disease response was defined either as a decline in the PSA level or as pain relief. Adverse events (AEs) were assessed at all visits during therapy. The trial was stopped if there was any disease progression or if the patient died.

All hypothesis testing was conducted at the 5% level of significance. All tests were 2-sided. Paired t-test was used to test the mean changes from the baseline for serum PSA concentration, and Fisher's exact test was used to test the incidence of adverse events between the Casodex-Zoladex and Casodex-orchiectomy groups.

RESULTS

Of the 37 patients enrolled in the study, 9 (24.3%) patients discontinued the study during the treatment period: 6 were lost to follow-up at different periods, 1 quit due to an AE of severe anemia due to upper gastrointestinal (UGI) bleeding, and 2 due to death; 1 died in week 36 due to a cerebrovascular accident and the other died of hemopneumothorax after thoracoscopic surgery in week 8. Thirty-four patients had at least 3 blood samplings after treatment, among which 29 (85.3%) patients had the response of a decline in PSA concentrations.

At the baseline, 37 patients had a median serum PSA concentration of 57.2 ng/ml (mean; SD, 291.88; 765.22). At week 48 post treatment, the median PSA value was 0.56 ng/ml, and the mean

PSA (mean; SD) was 17.89; 38.18 ng/ml; both median and mean serum PSA concentrations decreased significantly from the baseline, and the maximum decline was observed at week 4 post-treatment (p < 0.037) (Figs. 1, 2).

Of all 37 patients studied, 10 (27%) patients reported adverse events: 7 (7/26; 26.9%) patients in the Casodex-Zoladex treatment group, and 3 (3/11; 27.3%) patients in the Casodex-orchiectomy treatment group. No statistically significant difference between the 2 treatment groups was found. The incidence rate of hot flushes was 5.4% for all patients, being 3.8% in the Casodex-Zoladex group and 9.1% in the Casodex-orchiectomy group (Table 1). All hot flushes were classified as being mild AEs. Other observed adverse events included abdominal distension, chest pain, constipation, gynecomastia, leg

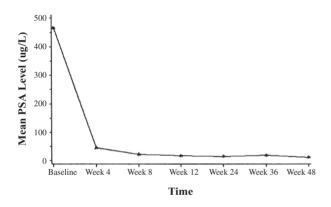


Fig. 1 Plot of mean PSA levels over time.

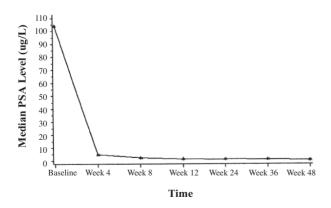


Fig. 2 Plot of median PSA level over time.

edema, left upper quadrant (LUQ) pain, rash, sweating, tinnitus, turbid urine, and UGI bleeding. Aside from hot flushes, none of these adverse events was found in more than 1 patient. Among all adverse events, hot flushes and gynecomastia are expected pharmacological effects.

Four (11%) of the 37 enrolled patients had progressive disease. The Kaplan-Meier probability of time to progression is shown in Fig. 3.

Table 1. Incidence of Adverse Events

Adverse	Total no.	Casodex +	Casodex +
event (n, %)	of patients	Zoladex	orchiectomy
	N = 37	N = 26	N = 11
Patients with any AE	10 (27%)	7 (26.9%)	3 (27.3%)
Hot flushes	2 (5.4%)	1* (3.8%)	1* (9.1%)

^{*:} Mild adverse event.

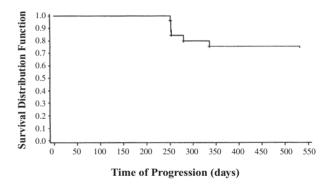


Fig. 3 Kaplan-Meier probability of time to progression.

DISCUSSION

The mainstay of the management for advanced or metastatic prostate cancer generally involves androgen deprivation. Castration alone is successful in suppressing testicular androgen but not for that produced by the adrenal glands. The rationale for combined androgen blockade, i.e., the complete elimination of testicular androgens by castration and pharmacological blockade of adrenal androgens, rests on the hypothesis that prostate cancer is composed of androgen-dependent cells with different requirements for maintaining function and growth.

The role of PSA as a sensitive marker for

prostate cancer has been well established since its isolation by Wang et al. in 1979. Analyses of serum PSA have included free/total ratio PSA, BSA density (PSA/prostate volume), age-specific PSA ranges, and PSA rate of change (PSA velocity). Several studies have demonstrated the value of PSA measurements in improving the detection and progression of advanced prostate cancer, and in monitoring the response to hormonal treatment. Matzkin reported that a decline in PSA concentrations to a normal range and the percentage decrease in PSA were each associated with favorable clinical outcomes. The PSA rate of change may be a more sensitive and accurate method of predicting clinical outcomes of advanced prostate cancer patients.

AEs with antiandrogen use are not uncommon, although most of them are temporary and not life-threatening. The notorious side effects of non-steroidal antiandrogens such as flutamide are hepatic dysfunction and diarrhea. In this trial, the most frequent adverse event observed was hot flushes (5.4%), which is an expected pharmacological effect. Other adverse events reported were abdominal distension, chest pain, constipation, gynecomastia, leg edema, LUQ pain, rash, sweating, tinnitus, turbid urine, and UGI bleeding. None of these events was observed in more than 1 patient.

The overall results indicate that Casodex administered at a 50-mg daily dosage in combination with castration is a well-tolerated therapy for advanced prostate cancer and has a low incidence of treatment-related withdrawal.

REFERENCES

- Hsing AW, Tsao L, Devesa SS. International trends in prostate cancer incidence and mortality. Int J Cancer 2000;85:60-7.
- 2. National Cancer Institute, SEER program, USA, 2000.
- 3. Cancer Registry, Republic of China, 2002.
- 4. Denis LJ, Griffiths K. Endocrine treatment in prostate cancer. Seminars in Surgical Oncology 2000;18:52-74.
- Newling DW. Clinical assessment and management of stage T3 prostate cancer. European Urology 1997;32:55-9.
- Schroder FH. Endocrine treatment of prostate cancerrecent developments and the future. Part I: Maximal androgen blockade, early vs. delayed endocrine treatment and side effects. BJU International 1999:83:161-70.
- 7. Denis LJ. Maximal androgen blockade in prostate cancer:

- A theory put into practice. Prostate 1996;29:194.
- Kirby RS. Maximal androgen blockade (MAB) for the treatment of prostate cancer. Br J Clin Practice 1996; 50:287.
- Crawford ED, Eisenberger MA, McLeod DG, Spaulding JT, Benson R, Dorr FA, Blumenstein BA, Davis MA, Goodman PJ. A controlled trial of leuprolide with and without flutamide in prostatic carcinoma. New Eng J Med 1989;321:419-24
- Denis LJ, Carnelo de Moura JL, Bono A, Sylvester R, Whelan P, Newling D, Depauw M. Goserelin acetate and flutamide versus bilateral orchidectomy. A Phase III EORTC trial (30853). Urology 1993;42:119-30.
- Janknegt RA, Abbou CC, Barteletti R, Bernstein-Hahn L, Bracken B, Brisset JM, Da Silva FC, Chisholm G, Crawford ED, Debruyne FM. Orchiectomy and nilutamide or placebo as treatment of metastatic prostatic cancer in a multinational double-blind randomized trial. J Urol 1993;149:77-82.
- Tyrrell CJ, Altwein JE, Klippel F, Varenhorst E, Lunglmayr G, Boccardo F, Holdaway IM, Haefliger JM, Jordaan JP, Sotarauta M. Multicenter randomized trial companying Zoladex with Zoladex plus flutamide in the treatment of advanced prostate cancer. Cancer1993;72: 3878-9.
- Boccardo F, Pace M, Rubagotti A, Guarneri D, Decensi A, Oneto F, Martorana G, Giuliani L, Selvaggi F, Battaglia M. Goserelin acetate with or without flutamide in the treatment of patients with locally advanced or metastatic prostate cancer. Eur. J Cancer 1993;29:1088-93
- 14. Schellhammer P, Sharifi R, Block N, Soloway M, Venner P, Patterson AL, Sarosdy M, Vogelzang N, Jones J, Kolvenbag G. Maximal androgen blockade for patients with metastatic prostate cancer: Outcome of a controlled trial of bicalutamide versus flutamide, each in combination with luteinizing hormone-releasing hormone analogue therapy. Urology 1996;47:54-60.
- Wang MC, Valenzuela LA, Murphy GP, Chu TM. Purification of a human prostate-specific antigen. Invest Urology 1979;17:159-63.
- 16. Wu CT, Chuang CK, Chou CC, Chu SH, Chen HW, Chen CS, Chiang YJ, Liao SK. The role of free to total prostate-specific antigen in prostate cancer screening for patients with total serum level between 4 and 20 ng/ml. Chang Gung Med J 2000;23:142-8.
- 17. Kuriyama M, Wang MC, Lee CI, Papsidero LD, Killian CS, Inaji H, Slack NH, Nishiura T, Murphy GP, Chu TM. Use of human prostate specific antigen in monitoring prostate cancer. Cancer Res 1981;41:3874-6.
- 18. Killian CS, Yang N, Emrich LJ, Vargas FP, Kuriyama M, Wang MC, Slack NH, Papsidero LD, Murphy GP, Chu TM. Prognostic importance of prostate-specific antigen for monitoring patients with stages B2 to D1 prostate cancer. Cancer Res 1985;45:886-91.

- Stamey TA, Kabalin JN, Ferrari M, Yang N. Prostate-specific antigen in the diagnosis and treatment of adenocarcinoma of the prostate. IV. Anti-androgen treated patients. J Urol 1989;141:1088-90.
- 20. Matzkin H, Eber P, Todd B, van der Zwaag R, Soloway MS. Prognostic significance of changes in prostate-specif-
- ic markers after endocrine treatment of stage D2 prostatic cancer. Cancer 1992;70:2302-9.
- 21. Blackledge GR, Lowery K. Role of prostatic-specific antigen as a predictor of outcome in prostate cancer. Prostate 1994;5:34-8.

使用Bicalutamide合併去勢治療完全阻斷雄性素法於 進展性前列腺癌病患之經驗並評估其耐受度

莊正鏗 朱聖賢 江仰仁 吳俊德 林美秀 魏翠媛 林素真

- **背 景**: 雄性素是前列腺癌之重要生成因素。對於進展性前列腺癌病患,使用去勢療法合併 抗雄性素是廣爲採用的方式。選擇質爾蒙治療要著眼於疾病的控制,更要注重病患 的生活品質,治療花費以及治療副作用。
- 方法:對於進展性前列腺癌病患使用每日50毫克Bicalutamide合併去勢治療,評估病患對藥物耐受度,以及利用前列腺特異抗原的變化評估是否可以作爲疾病進展之指標。
- 結果: 自1997年12月至1999年6月期間,總共有37位進展性前列腺癌病患收納入此次研究。 發生副作用之比率大約百分之27。最常見之副作用爲臉部潮紅(5.4%)。85.3%之病患 治療有效,其前列腺特異抗原明顯下降,但是前列腺特異抗原的變化與疾病進展並 無明顯之相關性。
- 結 論: 每日50毫克Bicalutamide合併去勢療法對於治療進展性前列腺癌有相當的安全與耐受度。 (長庚醫誌 2002;25:577-82)

關鍵字:前列腺癌,前列腺,抗雄性素,完全阻斷雄性素法。

91f~7/92/0C

5 mC Tel.: (03)3281200 ' 2103; Fax: